## **OCTO CREDIT COURT TERME - A**

## Management report - June 2025

ADVERTISING COMMUNICATION - Please refer to the prospectus and key information document of the investment fund befor making any final investment decision,

# AMPLEGEST

## Part A - FR0011299411

Net Asset Value : 11720,32 EUR

ASSET UNDER MANAGEMENT : 154,05 million EUR

#### **INVESTMENT COMMENTARY**

18bp of tightening for a closing price of 282bp... Such was the X-Over's trajectory during a month marked by an unprecedented geopolitical "incident", which in other times would have led to fears of the outbreak of a major conflict. Driven by the continuing inflows of capital to European shores, investors clearly chose to "price" by anticipation all the neutral or positive news to be expected over the coming weeks, further compressing, what concerns us most, the premiums on the various segments of the credit markets. And this even though, on the riskiest of them all, the primary market reached a record level of  $\varepsilon$ 23 billion, a whopping  $\varepsilon$ 5 billion more than the previous record. Ultimately, only the upward volatility of interest rates, fuelled by fears of an increasingly drift in public finances (over the period, the Bund drifted by a further 15bp to close at 2.61%), marginally disrupted the flow of this massive wave of optimism known as FOMO (Fear of Missing Out). In this context, the performance of the iBoxx High Yield (+0.39%) outperformed that of the iBoxx IG (+0.21%), as it did last month, with the iBoxx Sovereign falling back by -0.19%.

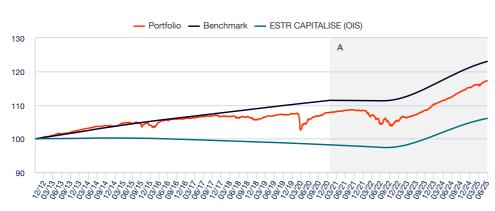
Despite the significant rise in short-term rates, with the German 2-year rate up 10bps at 1.86%, the Octo Crédit Court Terme fund benefited from an attractive carry to achieve a performance of 0.26%.

We took advantage of this to slightly increase the portfolio's duration. In the Investment Grade segment, we acquired the BERY 1.5% 01/2027 bond at 2.70% yield and the DELL 6.02% 06/2026 dollar bond at 2.70% yield, including currency hedging. In the High Yield segment, we still consider that valuation levels are not particularly attractive and continue to favor very short maturities, such as ONTEX 3.5% 07/2026, already refinanced and offering a yield of 3.54% at call 07/2025.

For an average maturity of 1.6 years and an average BBB- rating, the portfolio's yield to maturity of 3.25% offers a premium of 75bps over the average for equivalent bonds (source: Amplegest, Bloomberg).

	YTD	1 month	3 months	6 months	1 year	3 years	Since
Since	31/12/2024	30/05/2025	31/03/2025	31/12/2024	28/06/2024	30/06/2022	01/10/2012
Portfolio	1.71%	0.26%	0.97%	1.71%	4.30%	12.39%	17.20%
Benchmark	1.49%	0.22%	0.68%	1.49%	3.56%	10.50%	22.97%

## PERFORMANCE



A : Until 20/01/2021, the benchmark was the Eonia capitalized +1.5%. Since 21/01/2021, the benchmark is the €STR capitalized +0.5%.

	JAN	FEB	MAR	APR	MAY	JUN	JUL	AUG	SEP	ост	NOV	DEC	AN
2020	0.03%	-0.24%	-3.84%	1.48%	0.42%	0.71%	0.52%	0.30%	0.05%	0.16%	0.69%	0.11%	0.30%
2021	0.07%	0.04%	0.22%	0.12%	0.03%	0.15%	0.11%	0.04%	-0.02%	-0.16%	-0.09%	0.13%	0.64%
2022	-0.29%	-0.94%	0.00%	-0.65%	-0.38%	-1.59%	1.33%	-0.48%	-1.15%	0.30%	0.78%	0.21%	-2.87%
2023	0.99%	0.07%	-0.04%	0.27%	0.20%	0.30%	0.48%	0.32%	0.38%	0.30%	0.68%	0.72%	4.75%
2024	0.31%	0.26%	0.38%	0.22%	0.42%	0.27%	0.63%	0.42%	0.39%	0.32%	0.48%	0.28%	4.48%
2025	0.39%	0.37%	-0.03%	0.28%	0.43%	0.26%	-	-	-	-	-	-	1.71%

#### INVESTMENT OBJECTIVE

The fund's two objectives consist in outperforming the capitalized Ester index by 0.5% net of fees per year and implementing a socially responsible investment ("SRI") strategy over a minimum investment horizon of 6 months by selecting, from primarily euro-denominated securities, those notes which have the best upside in the short term. The fund's sensitivity to the interest rate risk is contained within a range of 1-2, through discretionary management.



Lowest reward Highest reward potential potential

#### **RISK AND RETURN**

	1 year	3 years	10 years
Volatility PTF	0.62%	1.01%	1.38%
Sharpe ratio PTF	2.07	1.08	0.42
Max. drawdown	-0.41%	-2.18%	-4.70%
Recovery time	14	97	247
Best month % PTF	0.63%	1.33%	1.48%
Tracking Error Ex Post Valeur PTF	0.61	1.01	1.37

	PTF
Average maturity (year)	1.60
Average rating	BBB-
Yield to maturity	3.25%
Yield to worst	2.95%
Spread duration	1.16
Modified duration	1.08
Number of issuers	116
Number of holdings	143

#### **DIVESTMENT DELAY**

% in day	98.49%
% in 3 days	100%
% in 5 days	100%

## CONTACT

#### AMPLEGEST 50, boulevard Haussmann 75009 Paris

JUUS PAIIS

Contact Commercial : salesam@amplegest.com

## www.amplegest.com

SAS au capital de 1638790 € RCS Paris 494624273 Code NAF 6630Z

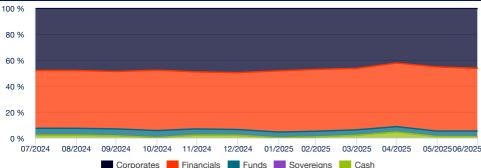
#### Agrément AMF n° GP07000044 Numéro d'immatriculation ORIAS : 08 046 40

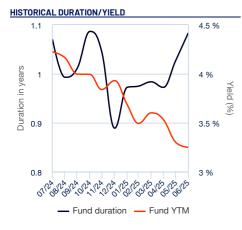
## Morningstar rating ©

Morningstar Overall Rating 4 stars

©







12 04 %

9.74 %

8.51

5,16 %

4 23 %

3.05 %

2.44 %

2 13 %

1.55 %

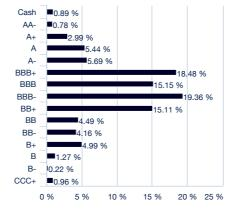
1.28 %

0.89 %

0.57 %

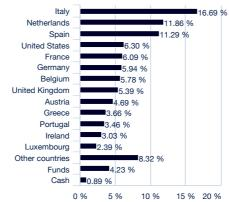
20 %

0 %



#### **GEOGRAPHIC ALLOCATION**

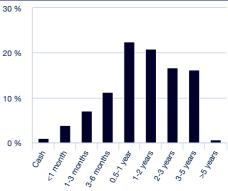
BREAKDOWN BY RATING



## TOP 10 ISSUERS

	% Ptf
KBC GROUP NV	1.62%
BANCO DE SABADELL SA	1.27%
ERSTE GROUP BANK AG	1.23%
ALLIANZ SE	1.21%
MEDIOBANCA BANCA CRED FIN SPA	1.15%
BPER BANCA SPA	1.14%
PERMANENT TSB GRP HDGS PLC	1.08%
ABANCA CORP BANCARIA SA	1.07%
AYVENS SA	1.05%
AUTOSTRADE PER L ITALIA SPA	1.05%

BREAKDOWN BY MATURITY



#### BREAKDOWN BY COUPON TYPE

	% Ptf
Fixed	56.90%
Variable	32.20%
Floating	3.54%
Zero-coupon	0.95%

#### NET CURRENCY EXPOSURE

	% Ptf
EUR	99.90%
USD	0.16%
GBP	0.01%
CHF	-0.07%
Others	-

#### NET EXPOSURE ON DERIVATIVES

	Expo% Ptf
Total	-

## CHARACTERISTICS

**BREAKDOWN BY SECTOR** 

Financials

Consume

Industrials

UCITS

Health Care

Technology

Materials

Utilities

Others

Cash

Energy

Discretionary

Communications

Consumer Staples

ISIN CODE	Share A - FR0011299411
BLOOMBERG CODE	OCTCCTA FP
Approval date	01/00/0010
Approval reference	FCP20120315
Forme Juridique	FCP
NAV calculation frequency	Daily
Subscriptions / redemptions	Delle hefere 11.00 ere
Payment delivery	D+3
Custodian	SOCIETE GENERALE

40 %

60 %

48.41 %

Type of shares	Capitalization
Decimalisation	
Minimum (initial) investment	100000€
Subscription fees	2 %
Ongoing charges	0.00%
Fee on outperformance	20 %
	-
Benchmark	100% ESTER CAPITALIZED + 0.5%
Recommended investment horizon	6 months

This is an advertising communication. It does not constitute a binding contractual document or an information document required by law, and is not sufficient for making an investment decision. Please refer to the Prospectus and Key Information Document before making any final investment decision. This document is a promotional document intended for non-professional clients within the meaning of the MiFID II Directive. This document is a simplified presentation tool and does not constitute an offer to subscribe or investment advice. The information presented in this document is the property of Amplegest. It may not be distributed to third parties without the prior consent of Amplegest. Tax treatment depends on the individual's situation, is the responsibility of the investor, and remains at their expense. The Key Information Document and the prospectus must be provided to the investor, who must read them before subscribing. All of the Fund's regulatory documents are available free of charge on the management company's website www.amplegest.com or upon written request to contact@amplegest.com or sent directly to the company's registered office at 50 boulevard Haussmann- 75009 Paris. Investments in Funds involve risks, including the risk of capital loss, which may result in the loss of all or part of the initial amount invested. Amplegest may receive or pay remuneration or retrocession in connection with the Fund(s) presented. Amplegest cannot be held liable to any person for any loss or damage, direct or indirect, of any nature whatsoever resulting from any decision taken on the basis of the information contained in this document. This information is provided for informational purposes only, in a simplified form, and is subject to change over time or modification at any time without notice. Past performance is not a reliable indicator of future performance. Any complaints may be addressed, free of charge, either to your usual contact person (within Amplegest) or directly to Amplegest's Compliance and Internal Control Officer (RCCI) by writing to the company's registered

office (50 boulevard Haussmann, 75009 Paris, France). In accordance with Article 314-76 of the AMF's General Regulations, clients may, upon request, receive details of the remuneration relating to the marketing of the product. For the attention of Swiss investors: The

representative in Switzerland is 1741 Fund Solutions AG, Burggraben 16, 9000 St. Gallen (email: representation@1741group.com, tel: +41 58 458 48 00, fax: +41 58 458 48 10, website: 1741group.com). The paying agent in Switzerland is Tellco Ltd, Bahnhofstrasse 4, 6430 Schwyz (email: anlagen@tellco.ch, tel: +41 58 442 40 00, web: www.tellco.ch). The fund is marketed exclusively to qualified investors pursuant to Article 120 §4 of the Swiss Collective Investment Schemes Act (CISA), as amended on January 1, 2020.